SemanticTwig: A Semantic Approach to Optimize XML Query Processing

Zhifeng Bao¹, Tok Wang Ling¹, Jiaheng Lu², and Bo Chen¹

 School of Computing, National University of Singapore {baozhife, lingtw, chenbo}@comp.nus.edu.sg
 ² University of California, Irvine, jiahengl@uci.edu

Abstract. Twig pattern matching (TPM) is the core operation of XML query processing. Existing approaches rely on either efficient data structures or novel labeling/indexing schemes to reduce the intermediate result size, but none of them takes into account the rich semantic information resided in XML document and the query issued. Moreover, in order to fulfill the semantics of the XPath/XQuery query, most of them require costly post processing to eliminate redundant matches and group matching results. In this paper, we propose an innovative semanticsaware query optimization approach to overcome these limitations. In particular, we exploit the functional dependency derived from the given semantic information to stop query processing early; we distinguish the output and predicate nodes of a query, then propose a query breakup technique and build a query plan, such that for each distinct query output, we avoid finding the redundant matches having the same results as the first match in most cases. Both I/O and structural join cost are saved, and much less intermediate results are produced. Experiments show the effectiveness of our optimization.

1 Introduction

XML is emerging as a standard for information exchange and representation. Efficient processing of XML queries attracts wide research attentions recently [2, 4, 10–12, 3]. The structure of an XML query [7, 13] is generally modeled as a twig pattern (i.e. a small tree), while the values of XML elements or attributes are used in selection predicates. Twig pattern edges are either parent-child (P-C) or ancestor-descendant (A-D) relationships, denoted by "/" and "//". E.g. an XML query *book[title="XML"]/author* returns the authors of all books titled "XML". *author* is the output, and *title="XML"* is a value-based selection predicate.

So far, many twig pattern matching (TPM) methods have been proposed. Bruno et al. proposed a holistic TwigStack join algorithm to avoid producing large intermediate results [2]. Several following approaches [11, 12, 10, 4] suggest different ways to optimize TwigStack. However, there are two important issues that the existing TPMs haven't addressed. Firstly, existing TPMs do not distinguish the output nodes and predicate nodes of a query and they return the entire twig matches. However, many of them contribute to the same output result, and the entire twig matches are unnecessary for most XPath or XQuery queries. After all twig matches are found, they have to apply a post-processing, which includes eliminating redundant matches having the same query result (and grouping part of results into a set for the variables in *let* clause of XQuery). This post-processing is very costly, as shown in our experiments in section 5. Secondly, none of them makes use of the rich semantic information resided in the XML document and its schema to further optimize query processing.

Motivated by the above two observations, we propose an innovative semanticsaware query optimization approach. There are three directions to exploit the existing information to optimize query processing: (1) optimizations based on the schema information of XML documents; (2) optimizations based on the query structure; (3) optimizations involving data storage and statistics (e.g. indexing). Our work includes the first two: the first optimization (section 4.2) is based on the ORA-SS model [14] described later; the second optimization (section 4.3) is independent of ORA-SS model. To the best of our knowledge, this is the first work that systematically exploit the known semantics in both XML data and XML query to optimize query processing. As a result, for each distinct query output t, we only find the first twig match in XML document that contains t, and the cost of finding the remaining matches that return the same output as the first match is avoided in most cases. The query processing can stop even earlier if we exploit the semantics of XML document. As a result, both the I/O and CPU cost is significantly reduced.

Another challenge is how to efficiently represent the semantic information in XML documents. Although XML is the standard for publishing and exchanging data on the Web, most business data is managed and will remain to be managed by relational database management system (RDBMS) because of their powerful data management services. There is an increasing need to accurately publish relational data as XML documents for Internet-based applications as well as preserve the semantics captured in RDBMS. In the transformation from relational schema to XML schema, some semantics can be captured by DTD and XMLSchema, such as the *identifier constraint* (denoted by "unique" and "key" constraint in XMLSchema), and *participation constraint* of child element on its parent denoted by signs "*", "?" and "+". However, richer semantics captured in RDBMS cannot be captured by DTD/XMLSchema, e.g. the participation constraints of a parent element on its child, etc. Fortunately, instead of writing down those semantics as comments, notes, or in XML data creator's own mind, we can capture them in ORA-SS schema [14], which is a useful data model and tool for semistructured data. The main advantage of ORA-SS is its ability to distinguish between object classes, relationship types and attributes, and express the degree of an n-ary relationship type. Therefore, in this paper, in order to fully leverage the semantic information in XML data to speedup XML twig query processing, we adopt ORA-SS to model XML data, especially those that are transformed from relational data.

The main contributions of this paper are summarized as follows:

- We exploit important semantics of XML document captured by ORA-SS schema (such as object class identifier, participation constraints, etc.), to

derive functional dependencies useful for query optimization. This is the first kind of optimization which depends on the ORA-SS model.

- We propose a Query Breakup technique to distinguish the processing of predicate part and output part of a twig query, so for each distinct query result, we only find the first twig match in XML document that contains it, and avoid finding all the remaining redundant matches. This is the second kind of optimization, which is independent of the ORA-SS model.
- We propose SemanticTwig, a semantics-aware query processing algorithm which employs the above two kinds of optimizations. Both the I/O and CPU cost reduce significantly compared to existing TPMs. Moreover, our optimization is orthogonal to any existing structural-join based TPMs.
- We perform comprehensive experiments to demonstrate the efficiency and scalability of our approach over existing approaches.

The rest of the paper proceeds as follows. Section 2 reviews the related work. Section 3 gives an overview of ORA-SS. Section 4 propose two query optimization approaches. Section 5 reports experimental results and we conclude in section 6.

2 Related Work

Extensive research efforts have been put into efficient twig query processing with label based structural join. For binary structural join, Zhang et al. [15] proposed a multi-predicate merge join (MPMGJN) algorithm based on region labelling of XML elements. The later work by Al-Khalifa et al. [1] gave a stack-based binary structural join algorithm, called Stack-Tree-Desc/Anc. However, both generate many useless intermediate results for twig query. To solve this problem, Bruno et al. [2] firstly proposed a holistic twig join algorithm called *TwigStack* to solve the problem of useless intermediate results. However, TwigStack is only optimal for twig query with only A-D edges in terms of intermediate results. Many subsequent works try to optimize TwigStack in terms of I/O. In particular, Lu et al. in [11] introduced a List structure called TwigStack-List for a wider range of optimality. Jiang et al. in [10] proposed an XML Region Tree (XR-tree) index structure and a TSGeneric+ algorithm to effectively skip both ancestors and descendants that do not participate in a join. Chen et al. [4] exploits different data partition methods to boost the holism. Lu et al. [12] used Extended Dewey labeling scheme, and proposed a TJFast algorithm to access labels of leaf nodes only. Recently, Chen et al. in [3] proposed a $Twiq^2 Stack$ algorithm which uses *hierarchical-stacks* to enumeration the twig matches, but it has to maintain a large amount of intermediate results in memory.

Existing semantic related works[5, 6] only rely on the integrity constraints captured from the real world knowledge, rather than the schema of XML document. It prepares a set of XML rewriting rules with semantic preserving property from the integrity of the database, and a query is transformed into an efficient and optimized form using these rules. It should be highlighted that sine relational-based ones like XPath accelerator [9] and PPFS+ [8] also focus only on output nodes and handle predicates using the exist clause of SQL; however they cannot handle twig query well.

3 Background on ORA-SS Model

The ORA-SS (Object-Relationship-Attribute model for SemiStructured data) data model has three basic concepts: *object class*, object classrelationship type and relationship typeattribute. An *object class* is similar to an entity type in an ER diagram. A *relationship type* describes a relationship among object classes. *Attributes* are properties belonging to an object class or a relationship type. A full description of the data model can be found in [14].

As Figure 1(b) shows, an ORA-SS schema represents an object class as a labeled rectangle, an attribute as a labeled circle. The relationship type between object classes is assumed on any edge between two objects, and described by a label in form of "name(object_class_list), n, p, c". Here, name denotes the name of relationship type; optional object_class_list is the list of participating objects; n indicates the degree of the relationship type; p and c are the participation constraints of parent and child object classes respectively, defined using the min:max notation. All attributes are assumed to be mandatory and single valued, unless the circle contains a "?" indicating it is optional and single valued, "+" indicating it is mandatory and multi-valued, and "*" indicating it is optional and multi-valued. Identifier of an object class is a filled circle. The attribute of a relationship type has the name of the relationship type to which it belongs on its incoming edge, while the attribute of an object class has no edge label.

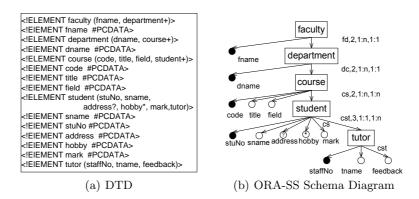


Fig. 1. Two Schema Representations of XML Document

Figure 1(a) shows the DTD and Figure 1(b) shows an ORA-SS schema diagram for an XML document describing the organization of a university. The rectangles labeled *faculty*, *department*, *course*, *student* and *tutor* are five object classes, and attributes *fname*, *dname*, *code*, *stuNo* and *staffNo* are the identifiers of *faculty*, *department*, *course*, *student* and *tutor* respectively. For each *student*, *address* is an optional single valued attribute, and *hobby* is an optional multi-valued attribute. There are three binary relationship types, namely *fd*, *dc* and *cs*. *cs* is a relationship type between *course* and *student*. *dc* represents a one-to-many relationship type, where a *department* can have one or more (1:n) *courses*, and a *course* belongs to exactly one (1:1) *department*. The label *cs* on the edge between *student* and *mark* indicates that *mark* is a single valued attribute of the relationship type cs, and a functional dependency (FD) {course, student} \rightarrow mark holds. A ternary relationship type cst involves course, student and tutor. The label cst on the edge between tutor and feedback indicates feedback is an attribute of relationship cst, and an FD {course, student, tutor} \rightarrow feedback holds.

4 Semantic Query Optimization

This section investigates how our semantics-aware query optimization works. Our primary objective is to avoid unnecessary computation on finding matches contributing to the same query result and stop query processing as early as possible. The optimization is carried out in two steps: we first try to exploit the FDs explicitly given or derived from the semantics of the XML document to answer a query through FD's ability of capturing redundancies(section 4.2); if no FD can be exploited, then we make use of the semantics of the XML query, i.e. distinguish the output part and predicate part of a query, in which the predicate is only used for existence checking. Therefore, we only need to find the matches that have distinct output results, rather than the matches of the entire query's twig pattern (section 4.3). In addition, our optimization is orthogonal to most existing structural join based TPMs. The optimization approach in section 4.2 relies on the semantics exclusively captured by ORA-SS schema, while section 4.3's approach works without dependence on ORA-SS. Note that, FD could be given explicitly instead of using ORA-SS model here.

4.1 Terminology

In this paper, we discuss three forms of *predicates*: (1) value predicate for point query (in form of A[m = "value"]//B), and its *predicate node set* is a set of nodes *m* involved in the equality condition; (2) the predicate used for existence checking (in form of A[n]//B), and its *predicate node set* is a set of nodes *n*; (3) the mixture of the above two forms, and its *predicate node set* is the union of the *predicate node set* of the above two forms. E.g. given a query A[//B[C[D="v1" and E="v2"]]]/F, *predicate node set* = {D,E,v1,v2}, because we treat the element values "v1" and "v2" same as the element node. For query A[B//C[D and E]]/F, *predicate node set* = {B,C,D,E}. Although a twig query does not specify output and predicate explicitly, it is easy to identify them from its corresponding XQuery query. The *output node set* contains all nodes in its *return* clause.

Moreover, instead of returning the entire twig results, we return only the output part of the query. The result is defined as a set of tuples, and each tuple contains the element labels of output nodes only. If some output node n is a multi-valued attribute and required to return as an ordered set, its matching labels are grouped into a set under their common ancestor before returned. Our approach outperforms the existing TPMs by avoiding the cost on finding as many *redundant matches* as possible, which is defined below.

Definition 1 {Redundant Match} For a twig query Q, a match M1 is said to be a redundant match, if there exists another match M2 found before M1, such that M1 and M2 contribute to the same query output node values.

4.2 Optimization via Functional Dependency

Functional dependency (FD) is used to model real world constraints and capture redundancies. The given semantics in ORA-SS schema such as the identifier of object class, n-ary relationship and the participation constraint can be used to derive useful FD for efficient query processing. Given a query Q, if an FD in form of *predicate node set*—*output node set* can be derived, then Q is answered by finding the first match of Q appearing in XML document. The I/O cost is saved since it avoids loading remaining labels from each query node's stream; the CPU cost is saved since most XML documents contain redundancies. But it is only true when Q involves the *value predicates*. All Lemmas hold based on this assumption.

FD within an object class The identifier of an object o can uniquely determine the value of any single-valued attribute of o, and uniquely determine the whole set of values of any multi-valued attribute of o.

Lemma 1 Given a query Q with predicate node set P and output node set T.

Case 1: If $\forall t_i \in T$, t_i is a single-valued attribute of some object class O_i , and $\exists p \in P$, such that p is the identifier of O_i ; then an FD $P \rightarrow T$ holds, and the query result is the first match F of Q over XML data in document order.

Case 2: If some output node $t'_j \in T$ is a multi-valued attribute of some object class O_j , and other output nodes in T are same as Case 1; then Q is answered by finding its first match F (which finds the first value of each t'_j), then retrieving and grouping the remaining values of each t'_j within F into a set.

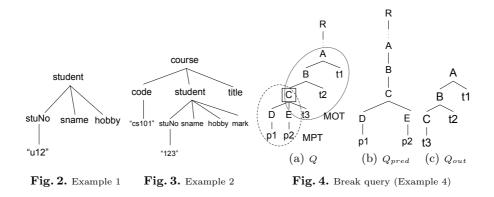
In Case 1, the overall processing cost is reduced with the utilization of such FD in two ways. Firstly, an object may have more than one occurrence in document, and it's safe to stop query processing after the first match of Q is found. Secondly, there is no need to check the remaining labels in label streams of each query node, which saves I/O cost. In Case 2, we only need to find one match; however, existing approaches have to enumerate all path matches and merge-join them, and finally eliminate redundant match. One important character that distinguishes our approach from the existing TPMs is that we treat the set/non-set elements(i.e. multi/single-valued attributes) separately. The retrieval and grouping of the remaining occurrences of t' are easy and efficient to implement, since their labels are stored sequentially and compactly.

Example 1 Refer to ORA-SS schema in Figure $1(b)^1$, the following XQuery query Q retrieves the name and hobby of a student with stuNo equal to "u12". for \$s in //student[stuNo="u12"], let \$h := \$s/hobby return $\langle stu \rangle \{ s/sname \} \{ h \} \langle /stu \rangle$

The above query Q's twig pattern is shown in Figure 2. Its *predicate node* set $P = \{stuNo, u12\}$, and *output node set* $T = \{sname, hobby\}$. *stuNo* is the identifier of *student* and *hobby* is a multi-valued output, so by Case 2 of Lemma 1, it is enough to find the first match F of Q in XML data, then retrieve and

 $^{^{1}}$ All queries throughout this paper refer to the schema diagram shown in Figure 1(b).

group all labels of remaining *hobbies* within F. A tuple containing *sname* and a set of *hobbies* of this student is returned. The advantage of our approach



is illustrated by an example as below. Assume student "u12" has 8 hobbies. Existing TPMs find 8 matches of path //student/hobby and join the 8 matches with the match(es) of paths //stduent/stuNo/ u12 and //student/sname, while our approach needs only one structural join. Moreover, after finding 8 matches of the entire twig, TPMs group all hobbies, which is a costly post-processing operation; while we handle the grouping in the middle of twig pattern matching. TPMs even need to do redundancy elimination if this student object has more than one occurrences in XML document.

FD in an n-ary relationship type From ORA-SS schema diagram, the FD in an n-ary relationship is in the form that, identifiers of participating object classes functionally determine the single-valued attributes of the relationship.

Lemma 2 Given a twig query Q with predicate node set P and output node set T. For each output node $t \in T$,

Case 1: t is a single-valued attribute of a n-ary relationship R involving n object classes $O_1, ..., O_n$, and $\exists p_i \in P$ for each $i \in [1,n]$, s.t. p_i is the identifier of O_i ;

Case 2: t is a single-valued attribute of some object class O_k , $\exists p_k \in P$ s.t. p_k is the identifier of O_k . Then in both cases, FD $P \rightarrow T$ holds, and Q can be answered by finding the first match F of Q;

Case 3: if some $t \in T$ is a multi-valued attribute of R or any participating object class, and each remaining node $t' \in T$ belongs to either Case 1 or Case 2, then we can adopt the approach in Case 2 of Lemma 1 to efficiently answer Q.

Example 2 Find the title of course with code "cs101", and the mark, name and hobby of student taking it, whose stuNo is "123".

for c in //course, for s in c[code="cs101"]/student[stuNo="123"]let h := s/hobby

 $return < stu > \{\$c/title\} \{\$s/sname\} \{\$s/mark\} \{\$s/hobby\} < /stu > stu > stu$

Figure 3 shows the twig pattern of the above query Q. The predicate set $P = \{ code, stuNo \}$, the output node set $T = \{ title, sname, mark, hobby \}$, in which

mark is a single-valued attribute of relationship type cs. From Figure 1(b), it is easy to identify the FD {code, stuNo} \rightarrow mark, which means a student has exactly one mark for each course taken. $stuNo \rightarrow sname$ and $code \rightarrow title$ also hold. So we can infer {code, stuNo} \rightarrow {sname, title, mark}. So by Lemma 2 Case 3, Q can be answered by finding its first twig match F in XML document, followed by retrieving and grouping the values of remaining hobbies.

Participation constraint in n-ary relationship The 1:1 participation constraint intuitively infers an FD between the participating object classes. A typical example is the one-to-many relationship type dc shown in Figure 1(b), in which the 1:1 participation of course on relationship type dc specifies a course is offered by exactly one department, i.e. $course \rightarrow department$. The 1:1 participation between some object classes can simplify the functional dependency of an n-ary relationship R. E.g. as Figure 1(b) shows, single-valued attribute feedback of ternary relationship cst is determined by the 3 participating object classes, i.e. {course,student,tutor} \rightarrow feedback. The 1:1 participation of tutor on cst specifies {course,student} \rightarrow tutor, which means a student has exactly one tutor for each course he takes. Therefore, a new FD {course,student} \rightarrow feedback is derived.

Example 3 Find the name of faculty and department offering course "cs101". for f in //faculty, d in f/department, c in d/course[code="cs101"]return < fac>f/fname< dept>d/dname</dept></fac>

In this query, two binary relationships fd and dc exist, and the participation of parent node on child node are both 1:1, so two FDs $course \rightarrow department$ and $department \rightarrow faculty$ hold. Then a new FD $course \rightarrow \{faculty, department\}$ is inferred. Since the predicate node code is the identifier of course, the query has a unique answer and we can stop query processing after the first match is found.

4.3 Optimization via Query Breakup

Motivation According to the semantics of an XPath/XQuery query, only the output results with no duplicates are expected to return. However, existing approaches are not aware of this distinction of output and predicate nodes in a query, and assume all nodes in a query tree need to be output. They answer a query by applying pattern matching on its entire twig, followed by a costly post-processing which includes the tasks of redundant matches elimination and results grouping. In this section, we aim to fulfill the post-processing task during the pattern matching procedure with low extra cost. In fact we are able to avoid finding as many redundant matches as possible by distinguishing the output nodes and predicate nodes of a query.

Another motivation to propose the query breakup technique is: for each distinct output result of the query Q, there are many redundant matches of the predicate part in XML document. If we can break Q into two sub-twigs corresponding to Q's predicate and output part respectively, and avoid finding those redundant matches, then both I/O and CPU cost are reduced. Because we skip reading the elements of redundant matches into memory, and need less number of structural joins, and process a twig query of smaller size. Find the breakpoint The choice of breakpoint is not unique, but it depends on the definition of *predicate node* of a query (defined in section 4.1), and its choice determines the breakup method used. Therefore, the *predicate node*, breakpoint, the breakup method and query optimization based on breakup are defined in a consistent and cooperative way to meet three properties: (1) guarantee the completeness and correctness of query result; (2) read as few elements as possible into memory; (3) less structural join cost. Before introducing the definition of breakpoint, we have the following two definitions.

Definition 2 {*Minimal Predicate Tree (MPT)*} The Minimal Predicate Tree of a query Q is the minimal sub-tree of Q's twig tree that covers all nodes in the predicate node set. If there is only one predicate node p, the MPT is a path connecting p and its parent. The root node of MPT is called R_{MPT} .

Definition 3 {*Minimal Output Tree (MOT)*} The Minimal Output Tree of a query Q is the minimal sub-tree of Q's twig tree that covers all nodes in the output node set. If there is only one output node t, the MOT is a path connecting p and its parent. The root node of MOT is called R_{MOT} .

Definition 4 {Breakpoint} The breakpoint BP of the query Q with the predicate node set P and the output node set T is:

Case 1: the lowest common ancestor LCA of R_{MPT} and R_{MOT} in Q, if there is no A-D relationship between R_{MPT} and R_{MOT} ; (line 7 of Algorithm 1)

Case 2: the node $t \in MOT$, such that t is the ancestor of an output node of Q, and t has the lowest hierarchy along the path downward from R_{MOT} to R_{MPT} , if R_{MOT} is the (self) ancestor of R_{MPT} ; (line 3-4 of Algorithm 1)

Case 3: the node $p \in MPT$, such that p is the ancestor of a predicate node of Q, and p has the lowest hierarchy along the path downward from R_{MPT} to R_{MOT} , if R_{MPT} is the (self) ancestor of R_{MOT} . (line 5-6 of Algorithm 1)

Algorithm	1:	findBreakPoint $(Q,$	MPT,	MOT)
-----------	----	----------------------	------	------

1 r1 = root(MOT); r2 = root(MPT)2 $P_1 = path(r1,r2); P_2 = path(r1,r2)$ 3 if (r1.isAncestorof(r2)) then 4 $brkpoint = t \mid t \in MOT \cap t \in P_1 \cap \forall t' \in T \ t' \neq t \Rightarrow level(t) > level(t')$ 5 else if (r2.isAncestor(r1)) then 6 $brkpoint = t \mid t \in MPT \cap t \in P_2 \cap \forall t' \in P \ t' \neq t \Rightarrow level(t) > level(t')$ 7 else brkpoint = findLowestComAncestor(r1,r2,Q)8 return brkpoint

Break up the query Based on the breakpoint BP found, a query Q is broken into two sub-twigs namely Q_{pred} and Q_{out} . Besides the three properties introduced in last subsection, the breakup method should guarantee the union of Q_{pred} and Q_{out} entirely constitute Q. Since some nodes in Q are not covered by either MOT or MPT, the main problem is how to distribute them into Q_{pred} and Q_{out} to meet the above four properties. Since the definition of *Breakpoint* has three cases, the query breakup is presented to handle the query in each case. In Algorithm 2, lines 1-3 handle the query in Case 1 of Algorithm 1; lines 4-10 handle the query in Case 2; optimization is impossible in Case 3, because no redundant match exists (line 11).

Example 4 We show how findBreakPoint and breakup work for the query type in Case 2 of Definition 4. In Figure 4, the query Q has two predicate nodes p1 and p2 and three output nodes t1, t2 and t3. The Minimal Predicate Tree (MPT) and Minimal Output Tree (MOT) of Q are highlighted by dotted circles in Figure 4(a). A and C are the root of MPT and MOT respectively, and A has a higher hierarchy than C. C is chosen as the breakpoint because it satisfies the three conditions in line 4 of Algorithm 1: C is a node in both the path P_1 and MOT, and among the three nodes A, B and C that have an output node as descendant, C has the lowest hierarchy. Next, we follow Algorithm 2 to break Q. We first find the minimal tree Q_{temp} covering both MPT and C (line 5). Figure 4(b) shows Q_{pred} , which is the minimal tree covering both Q_{temp} and Q's root R(line 6). Q_{rem} resulted from removing Q_{pred} from Q except breakpoint C. Since Q_{rem} is a sub-structure of MOT, Figure 4(c) shows the Q_{out} is MOT(line 7-9).

Algorithm 2: breakup(Q, MPT, MOT, BP)

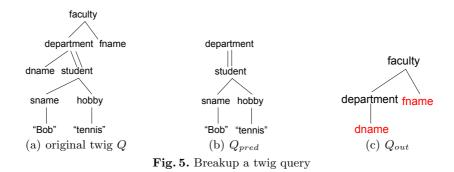
1 if $(!isAD(R_{MPT}, R_{MOT}) \cap !isAD(R_{MOT}, R_{MPT}))$ then $Q_{pred} = \text{findMinTree}(MPT, \text{root}(Q))$ 2 $Q_{out} = (Q - Q_{pred}) \cup BP$ 3 if $(isAD(R_{MOT}, R_{MPT}))$ then $\mathbf{4}$ $Q_{temp} = \text{findMinTree}(MPT, BP)$ 5 $Q_{pred} = \text{findMinTree}(Q_{temp}, \text{root}(Q))$ 6 $Q_{rem} = (Q - Q_{pred}) \cup BP$ 7 if $(Q_{rem}.isSubTree(MOT))$ then 8 $Q_{out} = MOT$ 9 else $Q_{out} = Q_{rem}$ 10 11 else no optimization is possible

Example 5 The query Q below finds the name of faculty and department, in which a student descendant is called "Bob" and one of his hobby is "tennis". for f in //faculty, d in f/department, s in d/studentwhere s/sname= "Bob" and s/hobby= "tennis"

 $return <\!\!fac\!\!>\!\!\$f\!/\!fname\!<\!dept\!\!>\!\!\$d/dname\!<\!/dept\!\!>\!\!<\!\!/\!fac\!\!>$

The predicate node set $P = \{sname, hobby, Bob, tennis\}$, and the output node set $T = \{fname, dname\}$. Thus, R_{MPT} is node student, and R_{MOT} is node faculty. Since department is the lowest hierarchy node along the path from faculty to student and is the ancestor of output node dname, the breakpoint is department by case 2 of Definition 4. So Q is broken into two sub-twigs Q_{pred} and Q_{out} shown in figure 5(b) and 5(c). If dname is removed from the return clause of the above query, then the breakpoint is node faculty rather than department.

Optimization based on query breakup After Q is broken into two subqueries Q_{pred} and Q_{out} , we build a 4-step query plan to achieve optimization.



Step 1: Initialize the set S_{BP} to empty, which stores the labels of breakpoint BP, each of which contributes to a distinct query output.

Step 2: Once a match F of sub-twig Q_{pred} is found, add the label A of current BP-element into S_{BP} .

Step 3: Keep moving the cursor of BP, i.e. C_{BP} forward, until the current BPelement pointed by C_{BP} is not the descendant of A found in F. Go back to Step 2 to locate the next match of Q_{pred} until C_{BP} reaches the end.

Step 4: Replace the label stream of BP by S_{BP} , and evaluate the sub-twig query Q_{out} . Note that no join between Q_{pred} and Q_{out} is needed.

- Case 1: If every output node $t \in Q$ is a single-valued attribute, then Q is answered by finding all matches of Q_{out} over the XML document.
- Case 2: If some output node $t' \in Q$ is a multi-valued attribute and declared to return as an ordered set (i.e. t' is declared in the *let* clause of XQuery), then Q_{out} is replaced by $Q_{out'}$ by removing all those t' nodes; and once each match FM' of $Q_{out'}$ is located, all labels of such t' nodes within FM' are retrieved one by one and grouped together.

Example 6 This example illustrates the superiority of our approach. The query is same as *Example 5* except that the output node is *fname*. Suppose the university has 8 faculties, 5 departments per faculty, 100 students per department; in each department *dept*, 3 students are called "Bob" and have a hobby "tennis". *TwigStack* [2] is used as a representative of existing TPMs.

TwigStack decomposes Q into 3 root-to-leaf paths, i.e. //faculty/fname, //faculty/department//student/sname/Bob and //faculty/department//student /hobby/tennis. The number of matches for each path is 8, 8*5*3 and 8*5*3 respectively. Then it joins these path matches to get the entire twig match of Q, which is 8*5*6*0.5 = 120 matches. Finally, it eliminates redundant matches. In the optimal case, total number of labels scanned is 8+8+8*5*3+8*5*3*4 = 716.

In contrast, our approach finds the breakpoint *department*, and breaks Q into Q_{pred} and Q_{out} (Figure 5). Number of matches of Q_{pred} and Q_{out} are both 5*8, so in total 80 matches are found. In the optimal case, 8+8+8*5=56 labels are scanned. 8 structural joins are needed in processing Q_{pred} ; no structural join is needed in processing Q_{out} . Compared to *TwigStack*, our approach scans smaller number of labels, needs less structural joins and avoid many redundant matches.

4.4 SemanticTwig Optimization Algorithm

Algorithm 3 presents the two kinds of optimizations introduced in section 4.2 and 4.3. If an FD in form of { $predicate \ part \rightarrow output \ part$ } can be derived from the semantic information in ORA-SS schema, then the query is answered by only finding the first occurrence of its twig pattern in XML document (lines 1-3). Otherwise, we execute the second optimization, i.e. query breakup. Firstly, the Minimal Predicate Tree and Minimal Output Tree are found (line 4-5). The breakpoint n is identified by calling Algorithm 1(lines 6), and used to break Q into Q_{pred} and Q_{out} (line 7). Secondly, the labels of n are collected into S_n , each label contributes to a distinct query output(lines 8-13). The cursor C_n of node n keeps moving forward until the current n is not the descendant of the n-element found in last match of Q_{pred} (lines 12-13). Thirdly, based on the shortened label stream of node n(line 14), all matches of sub-twig Q_{out} are located(lines 15-21). TwigStack algorithm is the backbone of findMatch() and find1stMatch().

Theorem 1 Given a twig query Q with specified predicate node set P and output node set T, and an XML database D. Algorithm Semantic Twig correctly returns all the answers for Q on D.

PROOF: [Sketch] The main difference of SemanticTwig and TwigStack is the movement of cursors. In SemanticTwig, the cursor of breakpoint n skips all elements that are descendants of the n-element A in previous match of Q_{pred} , but the output results R' associated with these descendants are not skipped. Because each time the first match of Q_{pred} is found, all the matches MS of Q_{out} associated with A are located, and R' is in fact a subset of the query results in MS. Therefore, it is safe for C_n to directly jump to the first element which is not the descendant of the A in previous match of Q_{pred} . \Box

Time and Space Complexity

Theorem 2 Consider an XML database D, a query twig pattern Q consisting of m nodes and ancestor-descendant(A-D) edges only, with specified predicate node set P and output node set T. Algorithm SemanticTwig has the worst-case I/O and CPU complexities linear in the sum of sizes of the m input lists and the output list of Q's sub-twig Q_{out} (which is retrieved via query breakup). The upper bound is O(m * |R| + |X|), where |X| is the size of the m input lists, and |R| is the number of matches of Q_{out} .

PROOF: Semantic Twig first finds the matches of sub-twig Q_{pred} where each match contributes a distinct output result, and it costs $O(m_1^*|R|)$; then it locates all the matches of sub-twig Q_{out} based on the shrinked label stream S_n of node n, and it costs $O(m_2^*|R|)$. Since m_1 and m_2 is number of query nodes in Q_{pred} and Q_{out} respectively, we have $m_1+m_2=m+1$. The cost of reading input streams of each query node is |X|. Thus, the total cost is O(m * |R| + |X|). \Box

Since SemanticTwig calls twigstack to find matches of the sub-twigs of Q, and the worst-case size of any stack in TwigStack is proportional to the maximal length of a root-to-leaf path XML database, we have the following results about the space complexity of SemanticTwig.

Algorithm 3: semanticTwig(Q, predSet, outSet)

```
{\bf 1} Identify FDs {\bf F}_1, {\bf F}_2,..., {\bf F}_m from ORA-SS schema of XML data
 2 if FD Predicate\rightarrowoutput is derived then
        resultSet += find1stMatch(Q)
 3
 4 MPT = findMinPredicateTree(Q, predSet)
   MOT = \text{findMinOutputTree}(Q, predSet)
 5
   Node n = findBreakPoint(Q, MPT, MOT)
 6
    \{Q_{pred}, Q_{out}\} = breakup(Q, n, MPT, MOT)
 7
   let C_n be the cursor of node n, let S_n be a label set of n
 8
 9
   while (!end(n)) do
        predMatch = find1stMatch(Q_{pred})
10
        S_n += C_n; prevC = C_n; C_n = C_n.advance()
11
        while (C_n.isDescendant of(prev C)) do
12
13
            C_n = C_n.advance()
14 T'=t'|<br/>t' is multi-valued output \cap<br/>t' in let clause of<br/> Q
   Replace the label stream of node n by S_n
15
   while (!end(root(Q_{out}))) do
16
        fm = findMatch(Q_{out})
17
18
        Let t1, t2, ... be labels of each single-valued node of Q_{out}
        foreach t' \in T' do
19
            \operatorname{Set}_{t'} += retrieveLabels(t', fm)
20
        ResultSet += \langle t1, t2, \dots, Set_{t'}, \dots \rangle
21
22 return resultSet
```

Theorem 3 Consider a query twig pattern Q with m nodes and an XML database D. The worst case space complexity of Algorithm Semantic Twig is the minimum of (i) the sum of sizes of the m input lists, and (ii) m times the maximum length of a root-to-leaf path in D.

Theorem 4 The two optimization methods in Semantic Twig are both orthogonal to all existing structural join based TPMs. The only difference is the implementation of method find1stMatch() and findMatch(). \Box

Moreover, *SemanticTwig* is optimal for twig queries with A-D edges only, but sub-optimal for queries with P-C edges. But this sub-optimality is due to the sub-optimality of *TwigStack* on which our optimization method applies.

5 Experimental Study

We implement *TwigStack* and *SemanticTwig* in JDK 1.4, and run experiments on a 3.0 GHz Pentium 4 processor PC with 1GB RAM running on windows XP system. We compare them in terms of intermediate path solutions, I/O cost (i.e. number of elements read into memory) and total execution time.

In order to evaluate the performance of a particular operation exactly, we choose DBLP as the real dataset; and generate the synthetic dataset based on the university's schema diagram shown in Figure 1(b), by manually specifying

semantic constraints such as the uniqueness of certain values, the frequency of some node value in document etc. Three synthetic datasets are used, details summarized in Table 1. Doc1 is a non-recursive document corresponding to the schema in Figure 1(b); Doc2 is adapted from Doc1, in which *course* becomes a recursive element, s.t. a course is the prerequisite of other courses. Doc3 is adapted from Doc2 by increasing the frequency of some leaf nodes' values. DBLP's summarization is shown in the last row of Table 1.

Table 1. XML Data Sets			Sets	Table 2. Queries over data sets			
Data	Size(MB)	Nodes	Depth	Q1//course[code="cs101"]/student[stuNo="u1"]/mark			
Doc1	10.4	882854	7/4.1	Q2 //department[.//course/field="www"]/dname			
Doc2	-			Q3 //student[hobby]/sname			
Doc3				Q4 //faculty[.//student/hobby="tennis"]/fname			
DBLP	130	3736406	6/2.9	Q5 //dblp/article[author]//year			
				Q6 let \$t:=//inproceedings[.//title]/author return {\$t}			

5.1 SemanticTwig VS TwigStack

Queries Q1-Q4 are chosen for synthetic datasets Doc1-Doc3, and Q5-Q6 are selected for DBLP dataset, as shown in Table 2. Q1 is used to test the effect of the first optimization method exploiting the *FD* {*course,student*}→*mark*, and Q2-Q6 are used to test the effect of the pure second optimization or the deployment of both optimizations. In particular, Q3 can exploit the role of multi-valued attribute *hobby* as existence check; Q2 and Q4-Q6 test the effects of query breakup technique.

SemanticTwig outperforms TwigStack on both synthetic and real datasets, as shown in Figure 6 and 7. We also compared it to TJFast, and find SemanticTwig outperforms TJFast in a similar fashion, due to its orthogonality to all structural-join based TPMs. The comparison is further analyzed in terms of the cost of disk access, size of intermediate results and query running time.

Cost of disk access As shown in Figure 6, SemanticTwig reads much fewer elements than TwigStack (at least two orders of magnitude, the y-axis's statistics is log-scaled). This huge gap results from the fact that TwigStack scans elements for all the query nodes, while SemanticTwig scans only the elements of matches contributing to distinct query results, so the elements of redundant matches are skipped. As Figure 6(b) and 6(c) show, TwigStack performs even worse for recursive document, while SemanticTwig's I/O cost has small change. E.g. in evaluating Q2, within a certain department, once the first course-element C whose field is "www" is found, we can skip all descendants of C which have the same node type as C, i.e. all courses which are the pre-requisite of C can be skipped, since they contribute to the same output value as C; however TwigStack still loads them into memory. Figure 6(d) shows our approach reads less elements than TwigStack for DBLP.

Size of intermediate results Table 3(a) shows the number of intermediate path solutions generated by TwigStack and SemanticTwig for non-recursive




Fig. 6. TwigStack vs SemanticTwig on Number of Elements Read (log-scale)

Doc1. The 4th column is the minimal number of merge-joinable path contributing to distinct query answers. TwigStack outputs more path solutions than SemanticTwig for all queries except Q1 which has the same number of path solutions, because in Q1 a student has only one mark for each course he takes. TwigStack even generates much more partial solutions for a query on recursive XML document, shown in Table 3(b). The reduction of intermediate path solutions on Doc3 is similar to the result on Doc1, we do not show the table due to space limitation. The reduction is 32.8% for Q5 and 13.7% for Q6 on DBLP. Since each article often has no more than three authors, the reduction is not significant. This is because SemanticTwig only generates matches with distinct output result here, while multiple matches contributing to the same result are generated by TwigStack.

Table 3. Number of intermediate path solutions

(a) Doc1				(b) $Doc2$					
Q	Twig	SemTwig	Useful	Reduction	Q	Twig	SemTwig	Useful	Reduction
Q1	3	3	3	0%	Q1	66	3	3	95.5%
Q2	18	8	8	55.6%	Q2	30	8	8	73.3%
Q3	213008	53252	53252	75%	Q3	213008	53252	53252	75.2%
Q4	76828	16	16	99.9%	Q4	76828	16	16	99.9%

(c) DBLP							
Q	Twig	SemŤwig	Useful	Reduction			
Q5	331997	223218	223218	32.8%			
Q6	703819	607680	697680	13.7%			

Query running time Figure 7 reports the total execution time on both synthetic and real datasets. In order to be fair, we do not include the time spent on post-eliminating redundant matches into the TwigStack's total execution time. SemanticTwig is at least 4 times faster than TwigStack. The improvement is not significant on DBLP, due to the fact that DBLP is a shallow and wide document, and less redundant matches exist for Q5 and Q6. The improvement is much more significant if post-processing time is counted.

6 Conclusion and Future Work

In this paper, we aim to avoid finding redundant matches that return the same results by making use of the semantic information resided in XML document and the issued query. On one hand we utilize the semantics resided in




Fig. 7. TwigStack vs SemanticTwig on Execution Time

XML document to derive functional dependencies; on the other hand we explore the semantics of an XML query, distinguish its predicate and output nodes and initiate a query breakup technique. These two techniques can be deployed simultaneously in the same query. As a result we propose *SemanticTwig*, which is a novel semantics-aware query optimization algorithm. As part of future work, we want to investigate more semantics useful for efficient XML query processing.

References

- S. Al-Khalifa, H. V. Jagadish, J. Patel, Y. Wu, N. Koudas, and D. Srivastava. Structural joins: A primitive for efficient xml query pattern matching. In *ICDE*, pages 141–152, 2002.
- N. Bruno, N. Koudas, and D. Srivastava. Holistic twig joins: optimal xml pattern matching. In SIGMOD, pages 310–321, 2002.
- S. Chen, H. Li, J. Tatemura, W. Hsiung, D. Agrawal, and K. Selçuk Candan. Twig²stack: Bottom-up processing of generalized-tree-pattern queries over xml documents. In *VLDB*, pages 283–294, 2006.
- 4. T. Chen, J. Lu, and T. W. Ling. On boosting holism in xml twig pattern matching using structural indexing techniques. In *SIGMOD*, pages 455–466, 2005.
- 5. P. Chippimolchai, V. Wuwongse, and C. Anutariya. Semantic query formulation and evaluation for xml databases. In *WISE*, pages 205–214, 2002.
- 6. P. Chippimolchai, V. Wuwongse, and C. Anutariya. Towards semantic query optimization for xml databases. In *ICDE Workshops*, 2005.
- 7. J. Clark and S. DeRose. Xml path language xpath version 1.0, 1999.
- Haris Georgiadis and Vasilis Vassalos. Xpath on steroids: exploiting relational engines for xpath performance. In SIGMOD, pages 317–328, 2007.
- Torsten Grust, Maurice Van Keulen, and Jens Teubner. Accelerating xpath evaluation in any rdbms. ACM Trans. Database Syst., 29(1):91–131, 2004.
- H. Jiang, W. Wang, H. Lu, and J. Yu. Holistic twig joins on indexed xml documents. In VLDB, pages 273–284, 2003.
- 11. J. Lu, T. Chen, and T. Ling. Efficient processing of xml twig patterns with parent child edges: A look-ahead approach, 2004.
- J. Lu, T. Ling, C. Chan, and T. Chen. From region encoding to extended dewey: On efficient processing of twig pattern matching. In VLDB, pages 193–204, 2005.
- D. Florescu S. Boag, D. Chamberlin and J. Robie. Xquery 1.0: An xml query language, 2007.
- 14. Xiaoying Wu, Tok Wang Ling, Mong-Li Lee, and Gillian Dobbie. Designing semistructured databases using ora-ss model. In *WISE*, pages 171–180, 2001.
- C. Zhang, J. Naughton, J. DeWitt, and Q. Luo and M. Lohman. On supporting containment queries in relational database management systems. In *SIGMOD*, pages 425–436, 2001.