## **TEACHER REPORT**

Name of Teacher	SONG YAHUI
Module	CS3203-Software Engineering Project (RECITATION)
Academic Year/Sem 2018/2019 - SEM 2	
Department	COMPUTER SCIENCE
Faculty	SCHOOL OF COMPUTING

Raters	Student
Responded	3
Invited	6
Response Ratio	50%

Note:

Class Size = Invited; Response Size = Responded; Response Rate = Response Ratio

# A. GUIDELINES FOR INTERPRETING THE REPORT

The teacher evaluation report is for developmental purposes and is meant to help identify strengths and areas for improvement. Please consider the following recommendations that will aid in interpreting the results:

- 1. Examine the report by taking note of patterns in order to consider how best to act on the feedback your students have taken the time to provide. Use the reflection section at the end to reflect upon how you might act on the feedback.
- 2. These evaluations stem from student perception and thus constitute one source of evidence among others as to the quality of your teaching. Any response to the feedback should be based on the most representative results rather than on outlying responses.
- 3. Upon getting a general sense as to what has gone well, and which areas may require attention and improvement, it is important to drill down to the related questions. These questions can help guide future action if feedback from students suggest areas for improvement.
- 4. Keep both the likert scale and written comments in mind while reading through the report. High scores (4+) suggest student consensus indicating a strength. On the other hand, low scores (2-) should be considered as an area that requires immediate developmental focus based on student feedback.

## **B. NOMINATION FOR TEACHING AWARDS**

	Response Count
I would like to nominate SONG YAHUI for teaching awards	1

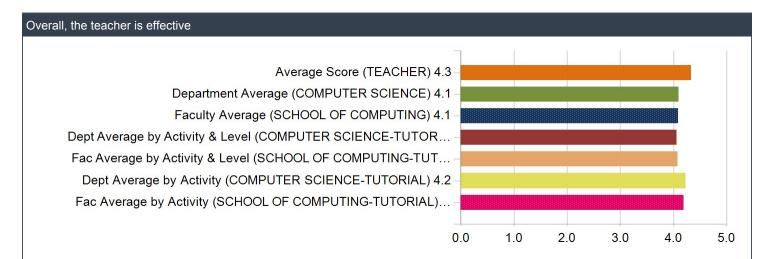
- Very nice TA!

## C. STUDENT FEEDBACK SCORES

## (i) Rating Score

Question		Average Score (TEACHER)		Department Average (COMPUTER SCIENCE)		Faculty Average (SCHOOL OF COMPUTING)	
	Mean	Standard Deviation	Mean	Standard Deviation	Mean	Standard Deviation	
Overall, the teacher is effective.	4.3	0.6	4.1	0.9	4.1	0.9	

Question	Average Score (TEACHER)	Dept Average by Activity & Level (COMPUTER SCIENCE- TUTORIAL (Level 3000))	Fac Average by Activity & Level (SCHOOL OF COMPUTING- TUTORIAL (Level 3000))	Dept Average by Activity (COMPUTER SCIENCE- TUTORIAL)	Fac Average by Activity (SCHOOL OF COMPUTING- TUTORIAL)
	Mean	Mean	Mean	Mean	Mean
Overall, the teacher is effective.	4.3	4.1	4.1	4.2	4.2



Question	Average Score (TEACHER)		Department Average (COMPUTER SCIENCE)		Faculty Average (SCHOOL OF COMPUTING)	
	Mean	Standard Deviation	Mean	Standard Deviation	Mean	Standard Deviation
The teacher has enhanced my thinking ability.	4.3	0.6	4.1	0.9	4.1	0.9
The teacher provided timely and useful feedback.	4.7	0.6	4.1	0.9	4.1	0.9
The teacher has increased my interest in the subject.	4.3	0.6	4.0	0.9	4.0	0.9
Average of Q1-Q3	4.4	0.5	4.1	-	4.1	-

Question	Average Score (TEACHER)	Dept Average by Activity & Level (COMPUTER SCIENCE- TUTORIAL (Level 3000))	Fac Average by Activity & Level (SCHOOL OF COMPUTING- TUTORIAL (Level 3000))	Dept Average by Activity (COMPUTER SCIENCE- TUTORIAL)	Fac Average by Activity (SCHOOL OF COMPUTING- TUTORIAL)
	Mean	Mean	Mean	Mean	Mean
The teacher has enhanced my thinking ability.	4.3	4.1	4.1	4.2	4.2
The teacher provided timely and useful feedback.	4.7	4.1	4.1	4.2	4.2
The teacher has increased my interest in the subject.	4.3	4.0	4.0	4.2	4.1
Average of Q1-Q3	4.4	4.0	4.1	4.2	4.2

## Department Specific Questions

Question	Average Score (TEACHER)			Department Average (COMPUTER SCIENCE)	
	Mean	Standard Deviation	Mean	Standard Deviation	
The teacher has enhanced my ability to communicate the subject material.	4.3	0.6	4.1	0.9	

Question		age Score ACHER)	Department Average (COMPUTER SCIENCE)	
	Mean	Standard Deviation	Mean	Standard Deviation
The teacher's attitude and approach encouraged me to think and work in a creative and independent way.	4.7	0.6	4.1	0.9

Question		Average Score (TEACHER)		oartment verage MPUTER IENCE)
	Mean	Standard Deviation	Mean	Standard Deviation
The teacher cares about student development and learning.	5.0	0.0	4.1	0.9

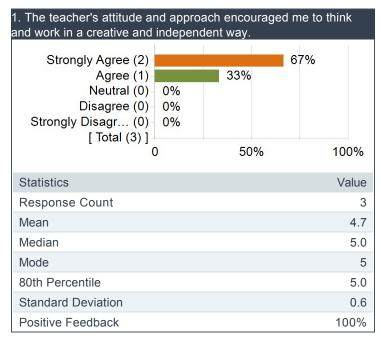
## (ii) Distribution of Responses and Additional Statistics

1. The teacher has enhance	ed my thir	iking ability.			2. The teacher provided tir	nely and ι	useful feedbac	k.	
Strongly Agree (1) Agree (2) Neutral (0) Disagree (0) Strongly Disagr (0) [ Total (3) ]	0% 0% 0%	33%	67%		Strongly Agree (2) Agree (1) Neutral (0) Disagree (0) Strongly Disagr (0) [ Total (3)]	0% 0% 0%	33%	67%	
[ 10tal (3) ] + 0		50%		100%		0	50%		100%
Statistics				Value	Statistics				Value
Response Count				3	Response Count				3
Mean				4.3	Mean				4.7
Median				4.0	Median				5.0
Mode				4	Mode				5
80th Percentile				4.6	80th Percentile				5.0
Standard Deviation				0.6	Standard Deviation				0.6
Positive Feedback				100%	Positive Feedback				100%
3. The teacher has increase	ed my inte	erest in the s	ubject.		4. Overall, the teacher is ef	fective.			
Strongly Agree (1)		33%			Strongly Agree (1)		33%	67%	
Agree (2) Neutral (0) Disagree (0) Strongly Disagr (0)	0% 0% 0%		67%		Agree (2) Neutral (0) Disagree (0) Strongly Disagr (0)				
Neutral (0) Disagree (0)	0% 0%	50%	67%	100%	Neutral (0) Disagree (0) Strongly Disagr (0) [ Total (3)]	0%	50%		100%
Neutral (0) Disagree (0) Strongly Disagr (0) [ Total (3) ]	0% 0%	50%	67%	100% Value	Neutral (0) Disagree (0) Strongly Disagr (0) [ Total (3)]	0% 0%	50%		100% Value
Neutral (0) Disagree (0) Strongly Disagr (0) [ Total (3) ] 0	0% 0%	50%	67%		Neutral (0) Disagree (0) Strongly Disagr (0) [ Total (3) ]	0% 0%	50%		
Neutral (0) Disagree (0) Strongly Disagr (0) [ Total (3) ] 0 Statistics	0% 0%	50%	67%	Value	Neutral (0) Disagree (0) Strongly Disagr (0) [ Total (3) ]	0% 0%	50%		Value
Neutral (0) Disagree (0) Strongly Disagr (0) [ Total (3) ] 0 Statistics Response Count	0% 0%	50%	67%	Value 3	Neutral (0) Disagree (0) Strongly Disagr (0) [ Total (3) ] Statistics Response Count	0% 0%	50%		Value 3
Neutral (0) Disagree (0) Strongly Disagr (0) [ Total (3) ] 0 Statistics Response Count Mean	0% 0%	50%	67%	Value 3 4.3	Neutral (0) Disagree (0) Strongly Disagr (0) [ Total (3) ] Statistics Response Count Mean	0% 0%	50%		Value 3 4.3
Neutral (0) Disagree (0) Strongly Disagr (0) [Total (3)] 0 Statistics Response Count Mean Median	0% 0%	50%	67%	Value 3 4.3 4.0	Neutral (0) Disagree (0) Strongly Disagr (0) [ Total (3) ] Statistics Response Count Mean Median	0% 0%	50%		Value 3 4.3 4.0
Neutral (0) Disagree (0) Strongly Disagr (0) [Total (3)] 0 Statistics Response Count Mean Median Mode	0% 0%	50%	67%	Value 3 4.3 4.0 4	Neutral (0) Disagree (0) Strongly Disagr (0) [ Total (3) ] Statistics Response Count Mean Median Mode	0% 0%	50%		Value 3 4.3 4.0 4

#### The teacher has enhanced my ability to communicate the subject material.

1. The teacher has enhand subject material.	ced my al	oility to commun	icate the
Strongly Agree (1) Agree (2) Neutral (0) Disagree (0) Strongly Disagr (0) [ Total (3) ]	0%	33% 50%	67%
Statistics			Value
Response Count			3
Mean			4.3
Median			4.0
Mode			4
80th Percentile			4.6
Standard Deviation			0.6
Positive Feedback			100%

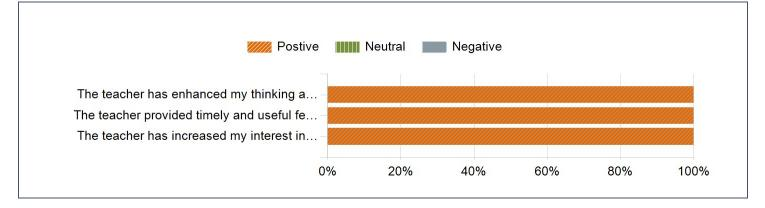
The teacher's attitude and approach encouraged me to think and work in a creative and independent way.



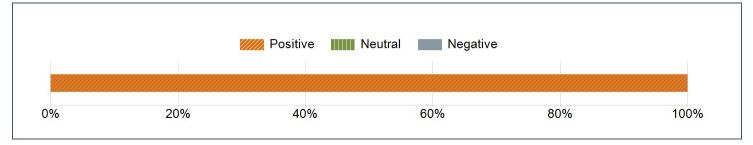
The teacher cares about student development and learning.

1. The teacher cares abou	t student	development an	d learning.
Strongly Agree (3) Agree (0) Neutral (0) Disagree (0) Strongly Disagr (0) [ Total (3) ]			100%
(	)	50%	100%
Statistics			Value
Response Count			3
Mean			5.0
Median			5.0
Mode			5
80th Percentile			5.0
Standard Deviation			0.0
Positive Feedback			100%

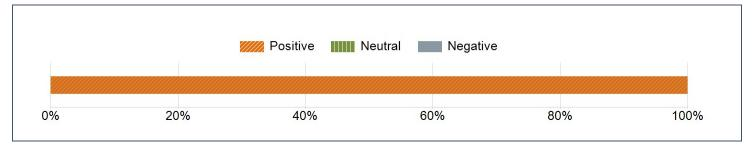
## (iii) Scale Distribution of Responses



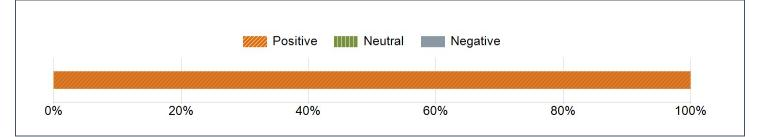
#### The teacher has enhanced my ability to communicate the subject material.



#### The teacher's attitude and approach encouraged me to think and work in a creative and independent way.



#### The teacher cares about student development and learning.



## (iv) Rating Scores vs. Gender

Question	М	F	Overall
The teacher has enhanced my thinking ability.	4.5	4.0	4.3
The teacher provided timely and useful feedback.	4.5	5.0	4.7
The teacher has increased my interest in the subject.	4.5	4.0	4.3

### **D. STRENGTHS**

### What are SONG YAHUI's strengths?

Comments
Very hardworking and helpful.
Beauty

### **E. AREAS FOR IMPROVEMENT**

## What improvements would you suggest to SONG YAHUI?

Comments
Not Answered

# F. SELF-REFLECTION

- 1. When comparing these results to the previous year's results, what areas have shown improvement?
- 2. What areas remain to be improved and what are the necessary steps / actions to do so?
- 3. Are there colleagues who could potentially guide me?
- 4. Are there issues that require departmental or institutional support?